



# 13" 90W LED Lightbar - Driving Beam

#QVWL9013D

www.qvee.com.au

#### DESCRIPTION

The QVEE 90W high powered LED light bar has  $9 \times 10 \text{W}$  Osram® LED's with refraction styled reflectors and optics, putting out a massive 8,280 Lumens.

Heavy duty aluminium housing with a heatsink construction for heat dispersion and virtually unbreakable polycarbonate lens. Water and dust proof up to IP67.

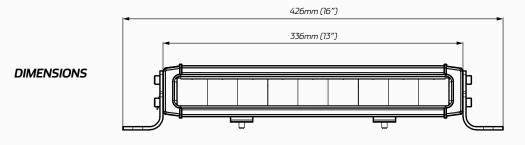
Shock and vibration resistant.

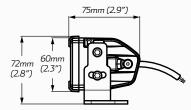
### **ACCESSORIES**

- Channel Mounting Brackets
- Side Leg Mounting Brackets

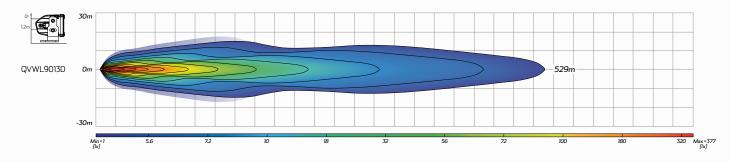








#### **BEAM COVERAGE**



## TECHNICAL SPECIFICATIONS

Voltage	• 10 - 48 Volt
Wattage	• 90 Watt
IP Rating	• IP67 Rated
Raw Lumens	• 8,280 Lumens
Effective Lumens	• 5,050 Lumens
LED Count	• 9 x 10W High Powered Osram® LED's

Colour Temperature	• 5700 K
Lens Material	Polycarbonate lens with refractive optics
Beam Coverage	Driving Beam
Dimensions (with Legs)	• 16" L x 2.8" H x 2.9" D • 426mm L x 72mm H x 75mm D
Accessories	<ul><li>DT Connector</li><li>Channel Mounting Brackets</li><li>Side Leg Mounting Brackets</li></ul>